NAD AL SHEBA

GARDENS

FLOOR PLANS

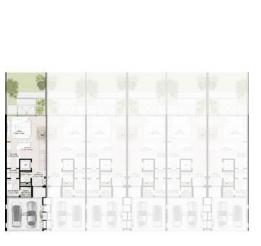
THREE LEVEL TOWNHOUSE

Townhouse-01-A-6-End unit 3 Bedroom + Family Total Area: 350.67 sqm (3,775 sqft)









NAD AL SHEBA

Second Floor



Disclaimer: Plans, details and unit orientation included are indicative only and are subject to change by the developer/seller at its sole discretion without notice and/or liability. All images, including features, finishes, furnishings, view and scale are illustrative only. Final areas, orientation, dimensions, layout and materials may differ from those stated.

THREE LEVEL TOWNHOUSE

Townhouse-01-A-6- Mid unit 3 Bedroom + Family

Total Area: 342.93 sqm (3,691 sqft)







Second Floor



NAD AL SHEBA



THREE LEVEL TOWNHOUSE

Townhouse-01-A-6-Mid unit 3 Bedroom + Family (Mirrored) Total Area: 342.93 sqm (3,691 sqft)









NAD AL SHEBA





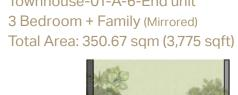


First Floor

THREE LEVEL TOWNHOUSE

Ground Floor

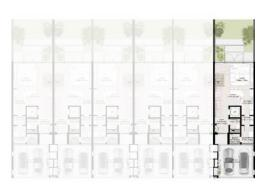
Townhouse-01-A-6-End unit 3 Bedroom + Family (Mirrored)







Second Floor



NAD AL SHEBA

|III|MERAAS

TWO LEVEL TOWNHOUSE

Townhouse-04-B-6-End unit 3 Bedroom











First Floor



First Floor

TWO LEVEL TOWNHOUSE


Townhouse-04-B-6-Mid unit 3 Bedroom

Total Area: 243.22 sqm (2,618 sqft)





MASTER BEDROOM





NAD AL SHEBA



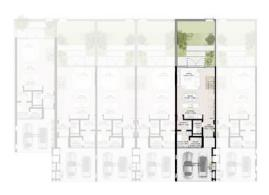
TWO LEVEL TOWNHOUSE

Townhouse-04-B-6-Mid unit 3 Bedrooms (Mirrored) Total Area: 243.22sqm (2,618 sqft)











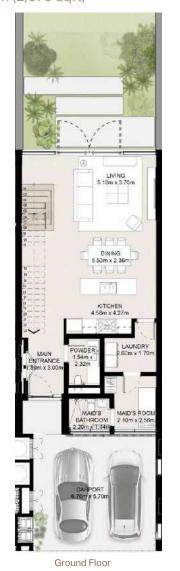
First Floor



TWO LEVEL TOWNHOUSE

Total Area: 248.63 sqm (2,676 sqft)







MASTER BEDROOM



NAD AL SHEBA

|III|MERAAS

THREE LEVEL SEMI-DETACHED

SD-01-A-2 PLEX-1 3 Bedroom + Family (Mirrored) Total Area: 415.81 sqm (4,476 sqft)











THREE LEVEL SEMI-DETACHED

SD-01-A-2 PLEX-2 3 Bedroom + Family Total Area:415.81 sqm (4,476 sqft)



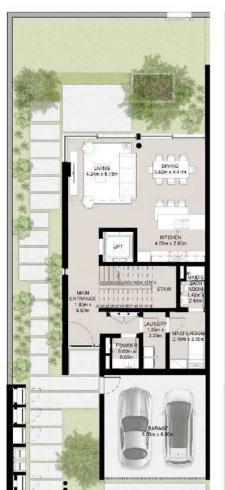
THREE LEVEL SEMI-DETACHED

SD-02-A-2 PLEX-1

3 Bedroom + Family (Mirrored)

Total Area: 414.98 sqm (4,467 sqft)





Ground Floor



First Floor

features, finishes, furnishings, view and scale are illustrative only. Final areas, orientation, dimensions, layout and materials may differ from those stated.



Second Floor











|III|MERAAS

THREE LEVEL SEMI-DETACHED

NAD AL SHEBA

SD-02-A-2 PLEX-2 3 Bedroom + Family Total Area:414.99 sqm (4,467 sqft)







Second Floor

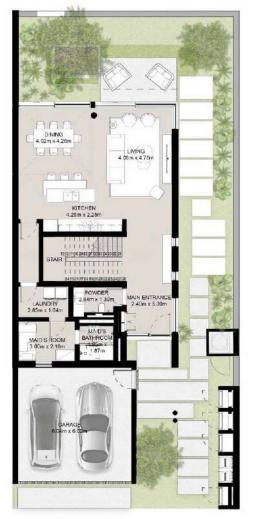




TWO LEVEL SEMI-DETACHED

SD-02-B-2 PLEX-1 3 Bedroom (Mirrored)

Total Area: 285.60sqm (3,074 sqft)







NAD AL SHEBA

Ground Floor

First Floor



First Floor

TWO LEVEL SEMI-DETACHED

SD-02-B-2 PLEX-2 3 Bedroom

Total Area: 285.60sqm (3,074 sqft)







THREE LEVEL VILLA

3A-G MEDIUM VILLA 4 Bedroom Total Area: 471.52sqm (5,075 sqft)









Ground Floor



NAD AL SHEBA





3A MEDIUM VILLA 4 Bedroom Total Area: 475.34sqm (5,117 sqft)



THREE LEVEL VILLA

3A (M) MEDIUM VILLA 4 Bedroom Total Area: 475.34 sqm (5,117 sqft)









Ground Floor First Floor Second Floor









3B-G MEDIUM VILLA 4 Bedroom + Study Total Area: 453.49sqm (4,881 sqft)



THREE LEVEL VILLA

3B MEDIUM VILLA 4 Bedroom + Study Total Area: 459.61sqm (4,947 sqft)





















3B(M)-G MEDIUM VILLA 4 Bedroom + Study Total Area: 453.39sqm (4,880 sqft)



THREE LEVEL VILLA

3B(M) MEDIUM VILLA 4 Bedroom + Study Total Area: 459.54sqm (4,946 sqft)





















4B LARGE VILLA 4 Bedroom + Family Total Area: 521.41sqm (5,612 sqft)



THREE LEVEL VILLA

4B (M) - G LARGE VILLA 4 Bedroom + Family Total Area: 520.11sqm (5,598 sqft)











Ground Floor First Floor Second Floor Second Floor





4B(M) LARGE VILLA 4 Bedroom + Family Total Area: 521.41sqm (5,612 sqft)



THREE LEVEL VILLA

4A - G LARGE VILLA 5 Bedroom + Family Total Area: 610.05 sqm (6,567 sqft)









Ground Floor First Floor Second Floor Second Floor







4A LARGE VILLA 5 Bedroom + Family Total Area:609.69sqm (6,563 sqft)



THREE LEVEL VILLA

4A(M) - G LARGE VILLA 5 Bedroom + Family Total Area: 610.06 sqm (6,567 sqft)









Ground Floor First Floor Second Floor







4A(M) LARGE VILLA 5 Bedroom + Family Total Area:609.69sqm (6,563 sqft)













