



1BR-1A			
SUITE AREA	$649.17 \text{ ft}^2 = 60.31 \text{ m}^2$		
BALCONY AREA	$65.34 \text{ ft}^2 = 6.07 \text{ m}^2$		
TOTAL AREA	$714.51 \text{ ft}^2 = 66.38 \text{ m}^2$		









SUITE AREA $1085.11 \text{ ft}^2 = 100.81 \text{ m}^2$ BALCONY AREA $90.31 \text{ ft}^2 = 8.39 \text{ m}^2$

TOTAL AREA $1175.42 \text{ ft}^2 = 109.2 \text{ m}^2$









SUITE AREA $1084.14 \text{ ft}^2 = 100.72 \text{ m}^2$ TERRACE AREA $355.96 \text{ ft}^2 = 33.07 \text{ m}^2$

TOTAL AREA $1440.10 \text{ ft}^2 = 133.79 \text{ m}^2$









PARK VIEWS RESIDENCES B - 2BR-1B - 2









2BR-1B - 2

SUITE AREA 1120.31 ft² = 104.08 m² TERRACE AREA 1351.95 ft² = 125.60 m² TOTAL AREA 2472.25 ft² = 229.68 m²





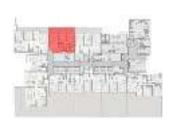




LEVELS: $(5^{TH} TO 18^{TH}, 21^{ST}, 22^{ND} TO 44^{th})$










2BK-2A - 2			
SUITE AREA	$1020.96 \ ft^2 = 94.85 \ m^2$		
TERRACE AREA	$356.07 \text{ ft}^2 = 33.08 \text{ m}^2$		
TOTAL AREA	$1377.03 \text{ ft}^2 = 127.93 \text{ m}^2$		










2BR-2A - 3

SUITE AREA $1020.63 \text{ ft}^2 = 94.82 \text{ m}^2$ TERRACE AREA $1273.59 \text{ ft}^2 = 118.32 \text{ m}^2$

TOTAL AREA $2294.22 \text{ ft}^2 = 213.14 \text{ m}^2$









2BR-2A - 4

SUITE AREA $1020.53 \text{ ft}^2 = 94.81 \text{ m}^2$ TERRACE AREA $1351.95 \text{ ft}^2 = 125.60 \text{ m}^2$

TOTAL AREA $2372.47 \text{ ft}^2 = 220.41 \text{ m}^2$









SUITE AREA 994.15 ft 2 = 92.36 m 2 BALCONY AREA 165.98 ft 2 = 15.42 m 2 TOTAL AREA 1160.13 ft 2 = 107.78 m 2

2BR-2B

LEVELS: $(21^{ST}, 22^{ND} \text{ TO } 44^{th})$

PARK VIEWS RESIDENCES B - 2BR-D1 (U)









2BR-D1 (U)

SUITE AREA $652.61 \text{ ft}^2 = 60.63 \text{ m}^2$ BALCONY AREA $65.23 \text{ ft}^2 = 6.06 \text{ m}^2$

TOTAL AREA $717.84 \text{ ft}^2 = 66.69 \text{ m}^2$

LEVELS: (21ST)

PARK VIEWS RESIDENCES B-2BR-D1(L)

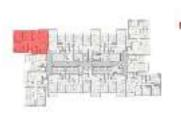




2BR-D1 (L)			
SUITE AREA	$652.61 \text{ ft}^2 = 60.63 \text{ m}^2$		
TOTAL AREA	$652.61 \text{ ft}^2 = 60.63 \text{ m}^2$		





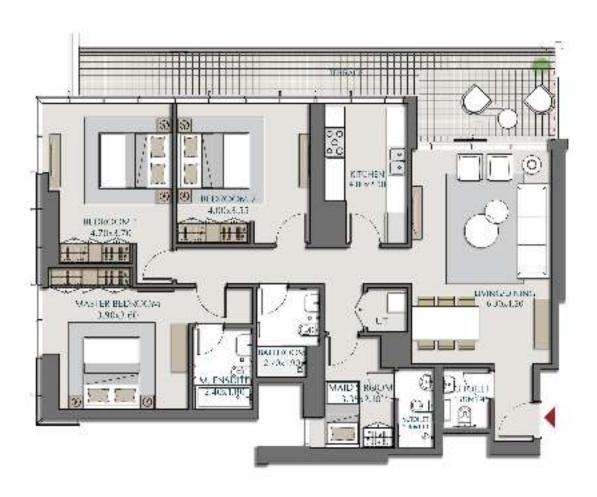





SUITE AREA 1538.38 ft² = 142.92 m² BALCONY AREA 93.54 ft² = 8.69 m^2

TOTAL AREA $1631.92 \text{ ft}^2 = 151.61 \text{ m}^2$










SUITE AREA 1538.38 ft² = 142.92 m² TERRACE AREA 295.47 ft² = 27.45 m²

TOTAL AREA $1833.85 \text{ft}^2 = 170.37 \text{ m}^2$



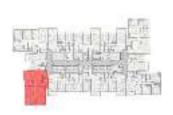




SUITE AREA 1536.87 ft² = 142.78 m² TERRACE AREA 1677.02 ft² = 155.80 m² TOTAL AREA 3213.89 ft² = 298.58 m²





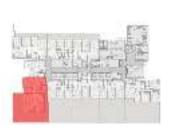




TOTAL AREA $1647.42 \text{ ft}^2 = 153.05 \text{ m}^2$









3BR-1B - 2				
SUITE AREA	$1551.19 \text{ ft}^2 = 144.$.11 m ²		

TERRACE AREA $1450.01 \text{ ft}^2 = 134.71 \text{ m}^2$

TOTAL AREA $3001.19 \text{ ft}^2 = 278.82 \text{ m}^2$

